## FLOW-TEK MODEL HP | HX INSTRUMENTATION SERIES Threaded Standard Port Ball Valves



Flow-Tek's Instrumentation Series ball valves offer rugged reliability for high pressure and instrumentation applications. The valves feature three piece bodies designed for flexibility of installation and ease of maintenance. Both models HP and HX are constructed as standard with 316 stainless steel bodies manufactured to NACE specifications. Other body materials are available such as Duplex SS, Hastelloy<sup>®</sup>, Monel and Titanium. All bodies are marked with a heat code for full material traceability.

A floating ball design provides a positive, bubble tight shut off with smooth quarter turn operation at low operating torque. Additional Instrumentation Series advantages include a choice of lever or pointer handles, travel limit stop pins and replaceable seats and seals. Locking kits which secure the valve in a desired position are also available.

Safety features include an internally loaded blow-out proof stem and end connections that are pinned to prevent inadvertent loosening or disassembly. Actuator Mounting: Model HP and HX valves are available with actuator mounting drilling as an option.

Model	Size	Pressure Rating	Temperature Range	End Connections	Body Material	
HP	1/4" to 1" 8 to 25 mm	6,000 psi	-40°F to +280°F -40°C to +138°C	Standard: NPT	Stainless Steel	
НХ	1/4" to 1/2" 8 to 15 mm	10,000 psi	-29°F to +500°F -34°C to +260°C	Optional: Compression Fittings		

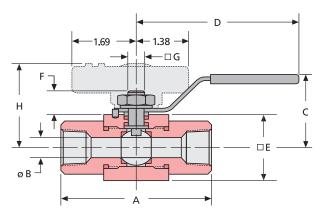


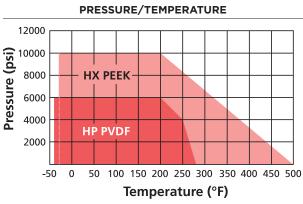
Dimensions Model HP										Act	tuator M	ounting	Cv	Torque	Weight
Size in mm	A	øB Port	с	D	DE	F	øG	Flats	н	S	øT	v	US GPM	lb-in N m	lb Kg
1/4	2.8	0.39	1.8	4.5	1.3	0.6	.38	.28	1.9	1.0	1.2	M4 x 0.2	7.5	45	1
8	71	10	45	115	32	16	9.5	7	49	26	30	M4 x 6		5.1	.46
3⁄8	3.0	0.39	1.8	4.5	1.3	0.6	.38	.28	1.9	1.0	1.2	M4 x 0.2	7.5	45	1
10	77	10	45	115	32	16	9.5	7	49	26	30	M4 x 6		5.1	.47
1/2	3.3	0.39	1.8	4.5	1.3	0.6	.38	.28	1.9	1.0	1.2	M4 x 0.2	7.5	45	1.5
12.7	85	10	45	115	32	16	9.5	7	49	26	30	M4 x 6		5.1	.68
3/4	3.5	0.50	2.0	4.5	1.5	0.59	.50	.36	2.1	1.0	1.2	M4 x 0.2	12	75	1.9
19	90	12.7	50	115	38	15	12	9	52	26	30	M4 x 6		8.5	.85
1	4.4	0.79	2.4	6.5	2.0	1.1	.50	.36		1.6	1.6	M5 x 0.3	70	180	3.43
25	111	20	60	165	50	27	12	9	_	40	40	M5 x 8	32	20.3	1.56

Dimensions Model HX										Ac	tuator M	ounting	Cv	Torque	Weight
Size in mm	Α	øB Port	с	D	DE	F	øG	Flats	н	s	øT	v	US GPM	lb-in N m	lb Kg
1/4	3.2	0.39	1.8	4.5	1.3	0.6	.38	.28	1.9	1.0	1.2	M4 x 0.2	7.5	50	1
8	81	10	45	115	32	16	9.5	7	49	26	30	M4 x 6		5.6	.46
3/8	3.4	0.39	1.8	4.5	1.3	0.59	.38	.28	1.9	1.0	1.2	M4 x 0.2	7.5	50	1
10	87	10	45	115	32	15	9.5	7	49	26	30	M4 x 6		5.6	.47
1/2	3.7	0.39	1.8	4.5	1.3	0.6	.38	.28	1.9	1.0	1.2	M4 x 0.2	7 -	50	1.5
12.7	95	10	45	115	32	16	9.5	7	49	26	30	M4 x 6	7.5	5.6	.68

øIndicates round dimensions. 🛛 🛛 Indicates square dimensions

Note: Optional actuator mounting drilling must be specified when ordering.





A 3-way version of the Model HP valve is also available. Please see Flow-Tek brochure 3HP.

ō Bra

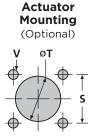
**HEADQUARTERS** 

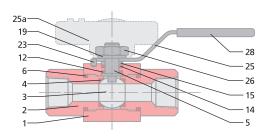
Houston, Texas 77041

Tel: 281.894.5454

**BRAY INTERNATIONAL, INC.** 

13333 Westland East Blvd.





COMPONENTS & MATERIALS										
Item	Name	Material	Qty.							
1	Body	Stainless Steel 316	1							
2	End Connector	Stainless Steel 316	2							
3	Ball	Stainless Steel 316	1							
4	Seat*	PVDF / PEEK*	2							
5	Stem	Stainless Steel 316	1							
6	Body Seal*	PTFE	2							
12	Thrust Washer*	RPTFE / PVDF*	1							
14	Stem Packing*	RPTFE	1							
15	Packing Gland	Stainless Steel	1							
19	Lock Washer	Stainless Steel	2							
23	Stop Pin	Stainless Steel	1							
25	Lever Handle	Stainless Steel	1							
25a	Pointer Handle	Mazak 3	1							
26	Lock Nut	Stainless Steel	1							
28	Handle Sleeve	Vinyl	1							

 Model HP Seat: PVDF, Thrust Washer: RPTFE Model HX Seat: PEEK, Thrust Washer: PVDF
\*Parts included in the repair kits.

All statements, technical information, and recommendations in this bulletin are for general use only. Consult Flow-Tek representatives or factory for the specific requirements and material selection for your intended application. The right to change or modify product design or product without prior notice is reserved. Flow-Tek<sup>\*</sup> is a registered trademark of Bray International, Inc.

© 2002 Development in a line All vielte account of

© 2022 Bray International, Inc All rights reserved.