## **SERIES 98**

## PNEUMATIC SCOTCH YOKE ACTUATOR





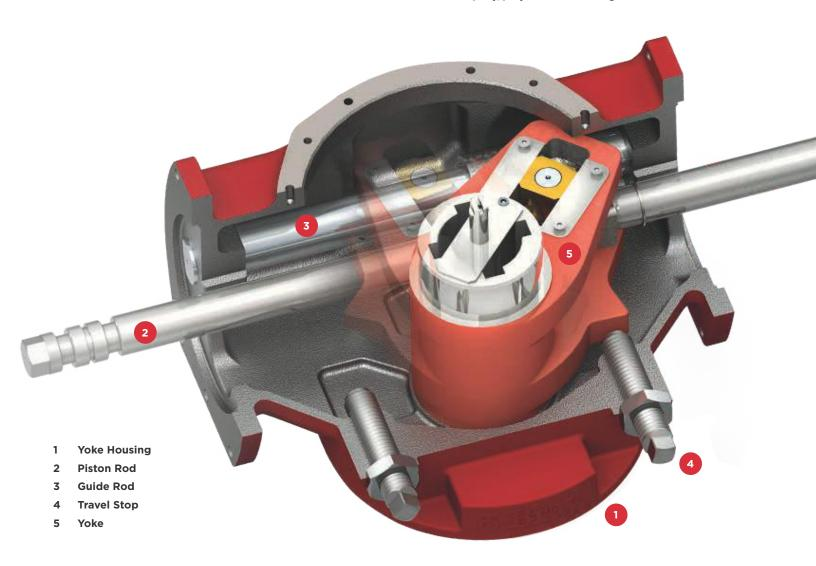
## ठ Bray

## **S98 SCOTCH YOKE ACTUATOR**

Bray's engineering excellence and precision manufacturing have produced a modular product line optimized for mounting on Bray valves. In addition all Bray accessories are fully configurable and directly mount to the actuator - providing flexibility and efficiency at reduced cost.


The Series 98 actuators were designed primarily for pneumatic operation to a maximum pressure of 150 psi (10.3 Bar) and for temperature ranges of -50°F to 300°F (-46°C to 149°C).

- > Compact design offers a high torque-to-weight ratio
- > Modular design offers easy configuration in the field
- > Module alignment ensured by precision machined centering
- > Torque output ranging from 2,744 to 885,100 lb-in (310 to 100,000 Nm)
- > Spring end torque ranging from 2,744 to 445,261 lb-in (310 to 50.306 Nm)
- > Premium epoxy/polyurethane coating as standard



## SYMMETRICAL AND CANTED YOKES

The heart of the Series 98 actuator is the scotch yoke. This mechanism converts linear motion into rotational motion. The piston and/or springs directly couple to a rotating yoke with a slot that engages the sliding blocks. This type of actuator has a distinct torque curve which starts high then dips toward the middle of the stroke and ends with increasing torque, thus offering an inherent optimization of torque requirements associated with many valve applications.

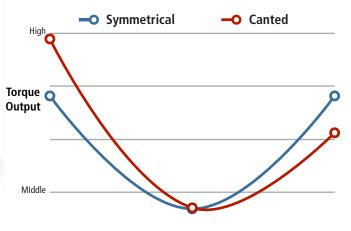


## **SYMMETRICAL**

The symmetrical yoke provides a balanced torque output curve. This is the best choice in applications where the torque requirements at the seat break out and end positions are similar. As the name suggests, the output torque curve is symmetrical about the mid rotation point.




## **598 Torque Curve Comparison**



## **CANTED**

The torque demands of some valve types are not the same at the break and end points These applications call for optimizing the torque output vs shaft angle curve. The canted yoke option shifts the torque output curve. The torque output is matched to the application requirements.




Ending

Middle

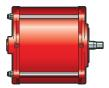
## **S98 TORQUE MODULE**

- > Integral single piece cast housing for rigidity
- > Two ISO drilling patterns in base to maximize direct mounting
- > Symmetrical and Canted Yoke options
- > Integral travel stops
- > Replaceable self lubricating metal backed PTFE bearings for enhanced service life
- > NAMUR mounting for shaft driven accessories, standardized across models
- > Guided drive supports side loads
- > Relief vent prevents ingress and over pressurization



## **S98 PRESSURE MODULES**

- > Corrosion protected external tie rods designed for long seal life and reliability
- > Honed and hard chrome plated cylinder barrel for wear and corrosion protection and enhanced seal performance
- > Multiple ports available
- > Quad ring and U-cup seals for dynamic sealing
- > Dual wear bands for better guidance of piston




Pneumatic



Hydraulic

## **S98 DIRECT ACTING MODULES**





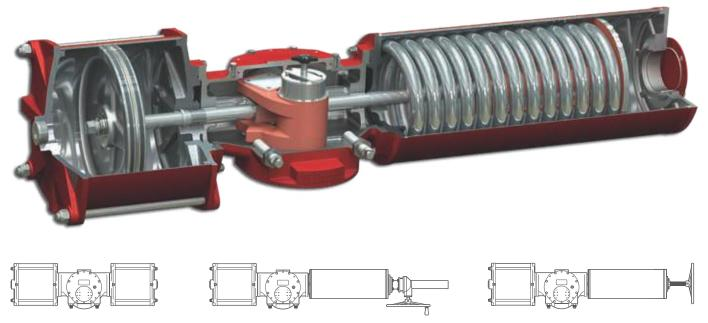


Pneumatic



Hydraulic Override


## **MODULAR DESIGN**



S98 actuator suitable for a specific application can be configured by combining modules.

## **S98 SPRING MODULES**

- > Fully enclosed and welded design for safety
- > Guided and centered springs for smooth operation
- > No metal to metal contact of spring or guide
- > Thrust base for mounting jackscrew and hydraulic override
- > Tectyl coated springs for corrosion protection



# ठ Bray

## **OPERATING CONDITIONS**

Pressure Range*	40 - 150 psi (2.8 - 10.3 bar)
Media	Dry Compressed Air/Inert Gas*
Temperature Range Options	Standard: -20°F to 200°F (-29°C to 93°C)
	High Temperature: Up to 300°F (149°C)*
	Low Temperature: Down to -50°F (-46°C)*

<sup>\*</sup>Contact Factory for other media or non-standard temperature range.

## **COMPLIANCES**

Torque Base	Mounting Dimensions as per ISO 5211: 2001(E)
Accessories	Shaft Driven Accessories Mounting per NAMUR-VDE
Performance Testing	EN 15714-3:2009
Ingress Protection	IP66/IP67M per IEC 60529
Safety	ATEX, SIL 3 suitable, PED on request







#### **SERIES 98 ACCESSORIES**

Add to the versatility of the S98 by choosing the applicable accessories from Bray's complete line of positioners, status monitors and solenoids. The combination of actuators and accessories offer the best compatibility, economy and quality performance in the flow control industry.

#### **S6A ELECTRO-PNEUMATIC POSITIONERS**

- > Precise, microprocessor driven advanced communication (HART, Profibus, Foundation Field Bus)
- > For use with both double or single acting actuators
- > Partial stroke test capable

### S5A/5B/5C VALVE STATUS MONITORS

- > High visibility position indicator with double seal to prevent water ingress
- > Shatter and UV resistant dome
- > Stainless steel captive cover bolts
- > Easy access terminals
- > Splined cams for easy and accurate adjustment without tools

#### **S54 VALVE STATUS MONITORS**

- > Two independent sensors for open and close valve position indication
- > Optimized for indoor and outdoor use
- > Rugged design resistant to shock, vibration, UV and corrosion
- > Hermetically sealed to protect against the ingress of liquids or solids
- > Maintenance free design
- > Non-contact sensor eliminates the effect of mechanical wear
- > Eliminates potential switch welding, arcing and sparking
- > Quick and easy installation
- > LED indication for sensor power, switch and solenoid status
- > AS-i sensor available for digital network solution for valve actuator interface
- > DC 2-wire sensor available for hazardous area process environments

#### FILTER REGULATOR

> 5 micron filter designed to provide removal of solids and liquids from compressed air.





Series 6A Hazardous Enclosure





Filter Regulator





## BRAY FLOW CONTROL SOLUTIONS ARE AVAILABLE FOR A VARIETY OF INDUSTRIES.

#### **ENERGY**

Mining
Oil & Gas
Power / FGD
Nuclear Power

#### **INDUSTRIAL**

Chemical
Pulp & Paper
Textile
Marine

#### **WATER**

Water / Wastewater Ultra Pure Water Desalination Irrigation

#### **INFRASTRUCTURE**

Beverage & Food Transportation Heating, Ventilation & Air Conditioning (HVAC)



#### **US HEADQUARTERS**

#### Bray International, Inc.

13333 Westland East Blvd. Houston, Texas 77041 Tel: 281.894.5454

#### **EUROPE HEADQUARTERS**

#### **Bray Armaturen & Antriebe Europa**

Halskestraße 25 47877 Willich Germany

Tel: +49 2154 8875-0

### **CHINA HEADQUARTERS**

### Bray Controls (ZheJiang) Co. Limited

98 GaoXin # 6 Road XiaoShan Economic & Development Zone HangZhou, ZheJiang 311231, P.R. China Tel: 86 571 8285 2200

#### **INDIA HEADQUARTERS**

#### Bray Controls India Pvt. Ltd.

Plot No. H-18 & H-19 SIPCOT Industrial Park Vallam Vadagal, Echoor Post Sriperumbudur Taluk Kancheepuram District Tamil Nadu - 631 604 Tel: +91-44-67170100



THE SMART CHOICE FOR FLOW CONTROL SINCE 1986. WITH MORE THAN 300 LOCATIONS WORLDWIDE, FIND A REPRESENTATIVE NEAR YOU AT **BRAY.COM** 

All statements, technical information, and recommendations in this bulletin are for general use only. Consult Bray representatives or factory for the specific requirements and material selection for your intended application. The right to change or modify product design or product without prior notice is reserved. Patents issued and applied for worldwide.