PRODUCT GUIDE KNIFE GATE AND SLURRY VALVES UNIDIRECTIONAL | BIDIRECTIONAL





THE HIGH PERFORMANCE COMPANY

SERIES 940 UNIDIRECTIONAL KNIFE GATE VALVES

One-piece cast body designed for rugged performance in applications ranging from general purpose to severe media handling.

TECHNICAL SPECIFICATIONS

Size Range	NPS 2 to 24 DN 50 to 600
Body Style	Single piece Lug
Pressure Rating	2-24 150psi
	50-600mm 10 bar
Drilling	ASME B16.5 CL150
Face to Face	MSS SP-81
Certification	CE/PED Canadian CRN AWWA C520 (2019)
Design Standard	MSS SP-81
Testing Standard	MSS SP-151

STANDARD CONSTRUCTION

Body	CF8 (304)	CF8M (316)
Gate	304	316
Seat	Metal Nitrile EPDM FKM PTFE	Metal Nitrile EPDM FKM PTFE
Stem	304	304
Gland	304	304
Packing	PTFE Impregnated Synthetic Fiber	PTFE Impregnated Synthetic Fiber
Topworks	CS	CS

APPLICATION GUIDE

Pulp & Paper | General Industrial | Power | Wastewater | Chemical Food & Beverage

SERIES 941 UNIDIRECTIONAL KNIFE GATE VALVES

Engineered for general purpose on/off service and isolation of clean, dirty, corrosive, abrasive, viscous and high temperature media

TECHNICAL SPECIFICATIONS

Size Range	NPS 2 to 24 DN 50 to 600
Body Style	Single Piece - Lug
	2-24 150psi
Pressure Rating	50-600mm 10 bar
Drilling	ASME B16.5 CL150
Face to Face	MSS SP-81
Certification	CE/PED Canadian CRN
Design Standard	MSS SP-81
Testing Standard	MSS SP-151

STANDARD CONSTRUCTION

Body	CF8M (316)
Gate	316
Seat	Metal Nitrile EPDM FKM PTFE
Stem	304
Gland	304
Packing	Energized Quad Seal with PTFE Anti-Extrusion Ring
Topworks	CS

APPLICATION GUIDE

Pulp & Paper | General Industrial | Power | Wastewater | Chemical | Mining Food & Beverage



SERIES 942 UNIDIRECTIONAL VORTEX BREAKER KNIFE GATE VALVES

Vortex Breaker Knife Gate Valve is engineered for on/off service and isolation of pulp and paper recycle and rejects applications.

TECHNICAL SPECIFICATIONS

Size Range	NPS 4 to 12 DN 100to 300
Body Style	Single piece Lug
Pressure Rating	4-12 150psi
	- 100-300mm 10 bar
Drilling	ASME B16.5 CL150
Face to Face	MSS SP-81
Certification	CE/PED UKCA
Design Standard	MSS SP-81
Testing Standard	MSS SP-151

STANDARD CONSTRUCTION

Body	CF8M (316)
Gate	17-4PH H-1025
Seat	Metal
Stem	304
Packing	4-layer (Copper-Kevlar-Quad Seal-Kevlar)
Vortex Breaker	Hi-Chrome
Topworks	CS

APPLICATION GUIDE

Pulp & Paper

SERIES 943 UNIDIRECTIONAL KNIFE GATE VALVES

Engineered for general purpose on/off service and isolation of clean, dirty, corrosive, abrasive, viscous and high temperature media

TECHNICAL SPECIFICATIONS

NPS 2 to 24 DN 50 to 600
Single Piece - Lug
2-24 150psi
50-600mm 10 bar
ASME B16.5 CL150
MSS SP-81
CE/PED Canadian CRN
MSS SP-81
MSS SP-151

STANDARD CONSTRUCTION

Body	CF8M (316)
Gate	316
Seat	Integral Metal
Stem	304
Gland	CF8
Packing	PTFE Impreganted Synthetic Fiber w/Quad Seal
Topworks	Carbon Steel

APPLICATION GUIDE

Pulp & Paper | General Industrial | Power | Water/ Wastewater | Chemical Mining | Food & Beverage





SERIES 950 UNIDIRECTIONAL KNIFE GATE VALVES

Engineered for general purpose on/off service and isolation of clean, dirty, corrosive, abrasive, viscous and high temperature media.

TECHNICAL SPECIFICATIONS

Size Range	NPS 2 to 24 DN 50 to 600	
Body Style	Single Piece - Semi-Lug	
Pressure Rating	2-12 150psi 14-24 75psi	
	50-300mm 10 bar 350-600mm 5 bar	
Drilling	ASME B16.5 CL150	
Face to Face	MSS SP-81	
Certification Canadian CRN CE/PED ATEX AWWA C520 (2019)		
Design Standard	n Standard MSS SP-81	
Testing Standard	MSS SP-151	

STANDARD CONSTRUCTION

Body	DI
Gate	304
Seat	Integral
Stem	304
Gland	CS
Packing	PTFE Impregnated Synthetic Fiber
Topworks	CS

APPLICATION GUIDE

Pulp & Paper | General Industrial | Power | Wastewater | Chemical Food & Beverage

SERIES 953 UNIDIRECTIONAL KNIFE GATE VALVES

Engineered for general purpose on/off service and isolation of clean, dirty, corrosive, abrasive, viscous and high temperature media.

TECHNICAL SPECIFICATIONS

Size Range	NPS 2 to 24 DN 50 to 600
Body Style	Single Piece - Semi-Lug
	2-10 150psi 50-250mm 10bar
	12-16 90psi 300-400mm 6bar
Pressure Rating	18 75psi 450mm 5bar
	20-24 60psi 500-600mm 4bar
Drilling	ASME B16.5 CL150
Face to Face	MSS SP-81
Certification	Canadian CRN CE/PED ATEX
Design Standard	Manufacturers Standard
Testing Standard	MSS SP-151

STANDARD CONSTRUCTION

Body	Cast Iron	
Gate	304	
Seat	Integral Metal	
Stem	304	
Gland	Ductile Iron	
Packing	Packing PTFE Impregnated Synthetic Fiber w/Quad Seal	
Topworks	Fopworks Carbon Steel	

APPLICATION GUIDE

Pulp & Paper | General Industrial | Power | Wastewater | Chemical Food & Beverage





SERIES 740 BIDIRECTIONAL KNIFE GATE VALVES

One-piece cast body with flexible wire reinforced elastomer seat for bidirectional zero leakage shutoff in a wide range of industrial applications.

TECHNICAL SPECIFICATIONS

Size Range	NPS 2 to 36 DN 50 to 900
Body Style	Single Piece - Lug
Pressure Rating	2-24 150psi 30-36 100psi
	50-600mm 10 bar 750-900mm 7 bar
Drilling	ASME B16.5 CL150 ASME B16.47 CL150
Face to Face	MSS SP-81
Certification	CE/PED Canadian CRN AWWA C520 (2019)
Design Standard	MSS SP-81
Testing Standard	MSS SP-151

STANDARD CONSTRUCTION

Body	CF8 (304)	CF8M (316)
Gate	304	316
Seat	Nitrile EPDM	Nitrile EPDM
Stem	304	304
Gland	304	304
Packing	PTFE Impregnated Synthetic Fiber	PTFE Impregnated Synthetic Fiber
Topworks	Steel	Steel
-		



APPLICATION GUIDE

Pulp & Paper | General Industrial | Power | Wastewater | Chemical | Ethanol

SERIES 746HP POLYURETHANE LINED BIDIRECTIONAL SLURRY VALVES

One-piece polyurethane bonded liner throughout the body and chest providing Zero Leakage shutoff in the most abrasive applications.

TECHNICAL SPECIFICATIONS

Size Range	NPS 2 to 24 DN 50 to 600
Body Style	Single Piece - Wafer
Temp. Rating	Polyurethane: -20°F to 194°F -29°C to 90°C
Pressure Rating	150psi 10 bar 232psi 16 bar
Drilling	ASME B16.5 CL150
Face to Face	MSS SP-81
Design Standard	Manufacturer Standard
Testing Standard	MSS SP-151

STANDARD CONSTRUCTION

Body	Ductile Iron
Gate	10bar - 316 Stainless Steel 16bar - 2205
Liner	Polyurethane
Stem	304
Gland	Carbon Steel
Packing	PTFE Impregnated Synthetic Fiber + Quad Seal
Topworks	Carbon Steel

APPLICATION GUIDE

Wastewater | Mining | Power | Chemical



SERIES 762 SLURRYSHIELD' BIDIRECTIONAL HEAVY DUTY SLURRY VALVES

Two-piece bolted body with twin elastomer seats designed, for bidirectional heavy duty zero leakage shutoff with self cleaning in aggressive slurries.

TECHNICAL SPECIFICATIONS

Size Range	NPS 3 to 54 DN 80 to 1350	
Body Style	Two-piece Bolted - Flanged	
	SS 316 Gate	Duplex 2205 Gate
	NPS 3-24 100psi DN 80-600 7 bar	NPS 3-18 232psi DN 80-450 16bar
Pressure Rating	NPS 26-42 75psi DN 650-1050 5 bar	NPS 20-24 150psi DN 500-600 10bar
	NPS 48-54 50psi DN 1200-1350 3 bar	NPS 26-42 100psi DN 650-1050 7bar
		NPS 48 75psi DN 1200 5bar
Drilling	ASME B16.5 CL150 ASME B16.47 CL	150
Face-to-Face	Per Industry Standard	
Certification	Canadian CRN PED Category I Modu	lle A (Group 2 liquids)
Design Standard	Manufacturer Standard	
Testing Standard	Manufacturer Standard ¹	

NOTE¹: 762 valves are elastomer sleeved slurry valves and MSS SP-81 and MSS SP-151 does not apply. The valves are tested for bidirectional, zero leakage across the sleeves.

STANDARD CONSTRUCTION

Body	DI NPS 3 to 28 DN 80 to 700 WCB NPS 30-48 DN 750 to 1200
Gate	316
Sleeve	Natural Rubber
Stem	304
Gland Plate	Carbon Steel
Secondary Seal	EPDM
Topworks	Steel



APPLICATION GUIDE

Chemical | Mining | Power | Pulp & Paper | Alumina | Cement | HPAL/POX

SERIES 767 SLURRYSHIELD' BIDIRECTIONAL HIGH PRESSURE SLURRY VALVES

Two-piece bolted body with twin elastomer seats, designed for bidirectional zero leakage shutoff with self cleaning in high pressure slurries.

TECHNICAL SPECIFICATIONS

Size Range	NPS 3 to 36 DN 80 to 900
Body Style	Two-piece Bolted - Flanged
Pressure Rating	300psi 450psi 740psi
	20 bar 31 bar 51bar
Drilling	ASME B16.5 CL150 ASME B16.5 CL300
Face-to-face	Per Industry Standard
Design Standard	Manufacturer Standard
Testing Standard	Manufacturer Standard
Certification	Canadian CRN

STANDARD CONSTRUCTION

Body	WCB
Gate	316 2205 17-4 (depending on pressure rating)
Sleeve	Natural Rubber EPDM
Secondary Seal	EPDM

APPLICATION GUIDE

Chemical | Mining | Power | Pulp & Paper | Cement



SERIES 768 SLURRYSHIELD BIDIRECTIONAL HEAVY DUTY SLURRY VALVES

Two-piece bolted body with twin elastomer seats and a push-through gate designed for bidirectional zero leakage shutoff with self cleaning in demanding slurries.

TECHNICAL SPECIFICATIONS

Size Range	NPS 2 to 24 DN 50 to 600	
Body Style	Two-piece Bolted - Wafer	
Pressure Rating	2"-16" 150psi 18"-24" 90psi	
	50mm-400mm 10 bar 450mm-600mm 6.2 bar	
Drilling	ASME B16.5 CL150	
Face-to-face	Per Industry Standard	
Design Standard	Manufacturer Standard	
Testing Standard	Manufacturer Standard	
Certification	Canadian CRN	
STANDARD CO	STANDARD CONSTRUCTION	
Body	DI	
Gate	316	
Sleeve	Natural Rubber EPDM	
Secondary Seal	EPDM	

EPDM **APPLICATION GUIDE**

Chemical | Mining | Power | Pulp & Paper | HPAL/POX



SERIES 752 BIDIRECTIONAL SLURRY VALVES

Two-piece bolted body with steel reinforced perimeter seat for bidirectional zero leakage shutoff in demanding slurries.

TECHNICAL SPECIFICATIONS

Size Range	NPS 2 to 24 DN 50 to 600
Body Style	Two-piece bolted - Wafer
Pressure Rating	150psi 240psi 300psi
	10bar 16bar 20bar
Drilling	ASME B16.5 CL150
Face-to-face	MSS SP-81 (150psi & 240psi models)
Design Standard	MSS SP-81
Testing Standard	MSS SP-151
Certification	Canadian CRN

STANDARD CONSTRUCTION

CF8 CF8M WCB DI
304 316
Nitrile
PTFE impregnated synthetic fiber

APPLICATION GUIDE

Chemical | Mining | Power



SERIES 755 BIDIRECTIONAL SLURRY VALVES

Two-piece bolted body with a replaceable polyurethane bore liner and steel reinforced perimeter seat for bidirectional zero leakage shutoff in abrasive/corrosive slurries.

TECHNICAL SPECIFICATIONS

Size Range	NPS 2 to 24 DN 50 to 600
Body Style	Two-piece bolted - Wafer
Pressure Rating	150psi 240psi 300psi
	10bar 16bar 20bar
Drilling	ASME B16.5 CL150
Face-to-face	MSS SP-81 (150psi & 240psi models)
Design Standard	Manufacturer Standard
Testing Standard	MSS SP-151
Certification	Canadian CRN

STANDARD CONSTRUCTION

Body	CF8 CF8M WCB DI	
Gate	304 316	
Seat	Nitrile EPDM	
Packing	PTFE impregnated synthetic fiber	

APPLICATION GUIDE

Chemical | Mining | Power



SERIES 765 BIDIRECTIONAL SLURRY VALVES

Compact, two-piece bolted body with twin elastomer seats and a push-through gate designed for bidirectional zero leakage shutoff with self cleaning in demanding slurries.

TECHNICAL SPECIFICATIONS

Size Range	NPS 2 to 12 DN 50 to 300
Body Style	Two-piece bolted - Wafer
Destine	90psi
Pressure Rating	6.2bar
Drilling	ASME B16.5 CL150
Face-to-face	MSS SP-81
Design Standard	Manufacturer Standard
Testing Standard	Manufacturer Standard
Certification	Canadian CRN

STANDARD CONSTRUCTION

Body	DI
Gate	304
Seat	Natural Rubber
Secondary Seal	EPDM

APPLICATION GUIDE

Chemical | Mining | Power



PACKING OPTIONS



MAXIMUM TEMPERATURE RANGE

Pure PTFE	500°F	
	260°C	
PTFE impregnated	450°F	
Synthetic Fiber	232°C	
PTFE w/Nitrile	194°F	
Quad Seal ¹	90°C	
PTFE w/Viton®	392°F	
Quad Seal ¹	200°C	
PTFE w/EPDM	248°F	
Quad Seal	120°C	
PTFE w/Copper Wiper ²	500°F	
	260°C	
Graphite	1202°F	
Graphite	650°C	
HD Packing	536°F	
	280°C	

1 PTFE packing with energized elastomer.

2 PTFE packing with copper wiper. Copper wiper not applicable for F752 / 755

SEAT OPTIONS

UNIDIRECTIONAL

Series 940 Standard integral metal seat and optional replaceable zero leakage resilient seat

0		
Nitrile	-35° to 194°F	-37° to 90°C
EPDM	-65° to 248°F	-54° to 120°C
FKM	-15° to 392°F	-26° to 200°C
PTFE	-235° to 500°F	-148° to 260°C

Series 953 Standard integral metal seat and optional replaceable zero leakage resilient seat

Nitrile	-35° to 194°F	-37° to 90°C
EPDM	-65° to 248°F	-54° to 120°C
FKM	-15° to 392°F	-26° to 200°C
PTFE	-235° to 500°F	-148° to 260°C

Series 950 Standard integral metal seat and optional replaceable zero leakage resilient seat

Nitrile	-35° to 194°F	-37° to 90°C
EPDM	-65° to 248°F	-54° to 120°C
FKM	-15° to 392°F	-26° to 200°C
PTFE	-235° to 500°F	-148° to 260°C
-		

Series 752 Replaceable steel reinforced elastomer seat

Nitrile	-35° to 194°F	-37° to 90°C
EPDM	-65° to 248°F	-54° to 120°C
FKM	-15° to 392°F	-26° to 200°C

Series 762 Twin elastomer seats

Natural Rubber	-60° to 165°F	-51° to 74°C
Nitrile	-35° to 194°F	-37° to 90°C
EPDM-HT	-65° to 302°F	-54° to 150°C

Series 76	7 Twin	elastomer	seats
-----------	--------	-----------	-------

Natural Rubber	-60° to 165°F	-51° to 74°C
EPDM	-65° to 248°F	-54° to 120°C













Series 941 Standard integral metal seat and optional replaceable zero leakage resilient seat.

Nitrile	-35° to 194°F	-37° to 90°C
EPDM	-65° to 248°F	-54° to 120°C
FKM	-15° to 392°F	-26° to 200°C
PTFE	-235° to 500°F	-148° to 260°C

Series 943 Standard integral metal seat and optional replaceable zero

leakage resilient seat			
Nitrile	-35° to 194°F	-37° to 90°C	
EPDM	-65° to 248°F	-54° to 120°C	
FKM	-15° to 392°F	-26° to 200°C	
PTFE	-235° to 500°F	-148° to 260°C	





Series 740 Replaceable flexible wire reinforced elastomer seat

Nitrile	-35° to 194°F	-37° to 90°C
EPDM	-65° to 248°F	-54° to 120°C
FKM	-15° to 392°F	-26° to 200°C

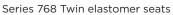


Series 755 Replaceable steel reinforced elastomer seat

Nitrile	-35° to 194°F	-37° to 90°C
EPDM	-65° to 248°F	-54° to 120°C
FKM	-15° to 392°F	-26° to 200°C

Series 765 Twin elastomer seats

Natural Rubber	-60° to 165°F	-51° to 74°C
EPDM	-65° to 248°F	-54° to 120°C
-		




Natural Rubber	-60° to 165°F	-51° to 74°C
Nitrile	-35° to 194°F	-37° to 90°C
EPDM	-65° to 248°F	-54° to 120°C







ACTUATOR OPTIONS | SHOWN IN RED



HYDRAULIC ACTUATOR

LEVER

ELECTRIC ACTUATOR

AVAILABLE ACCESSORIES | SHOWN IN RED



DEFLECTION CONE



HANDWHEEL LOCK OUT



PINNED LOCKOUT OPEN & CLOSED



PNEUMATIC FAILSAFE



NON-RISING STEM



GATE GUARD

CHAIN WHEEL



ELECTRO PNEUMATIC POSITIONER




MANUAL OVERRIDE



PROXIMITY SENSOR



MECHANICAL LIMIT SWITCH





SINCE 1986, BRAY HAS PROVIDED FLOW CONTROL SOLUTIONS FOR A VARIETY OF INDUSTRIES AROUND THE WORLD.

VISIT **BRAY.COM** TO LEARN MORE ABOUT BRAY PRODUCTS AND LOCATIONS NEAR YOU.

HEADQUARTERS

Bray International, Inc. 13333 Westland East Blvd. Houston, Texas 77041 Tel: +1.281.894.5454

All statements, technical information, and recommendations in this bulletin are for general use only. Consult Bray representatives or factory for the specific requirements and material selection for your intended application. The right to change or modify product design or product without prior notice is reserved. Patents issued and applied for worldwide. Bray* is a registered trademark of Bray International, Inc.

© 2024 BRAY INTERNATIONAL, INC. ALL RIGHTS RESERVED. BRAY.COM

EN_B-1102_KGV_Product Guide_20241107



THE HIGH PERFORMANCE COMPANY

BRAY.COM